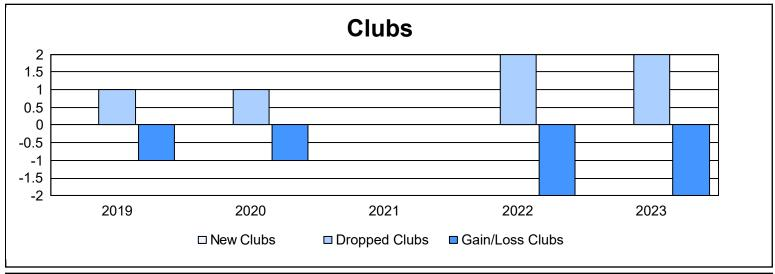
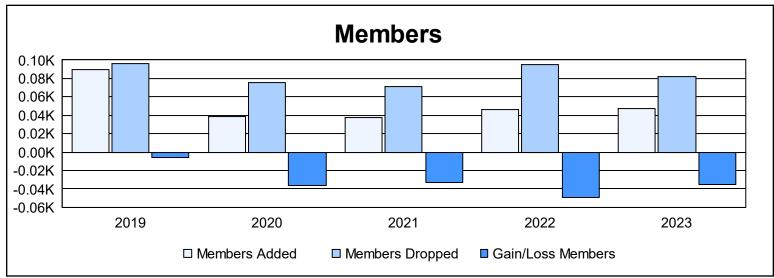
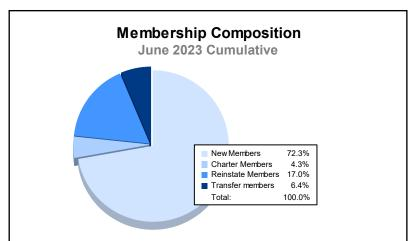
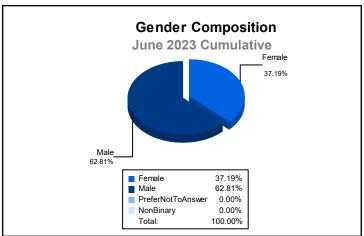
District 7 O As of June 2023 Cumulative

Year	New Clubs	Dropped Clubs	Gain/ Loss Clubs	New Members	Charter Members	Reinstate Members	Transfer Members	Total Member Added	Total Members Dropped	Gain/ Loss Members
2018-2019	0	1	-1	84	0	4	2	90	96	-6
2019-2020	0	1	-1	35	1	0	3	39	75	-36
2020-2021	0	0	0	29	2	6	1	38	71	-33
2021-2022	0	2	-2	44	0	0	2	46	95	-49
2022-2023	0	2	-2	34	2	8	3	47	82	-35
Average	0	1	-1	45	1	4	2	52	84	-32









MBR0065 Page 2 of 2 5/10/2024 0:27:42PM